
### Japan's lost decade/s

From best challenger to an arthritic Japan

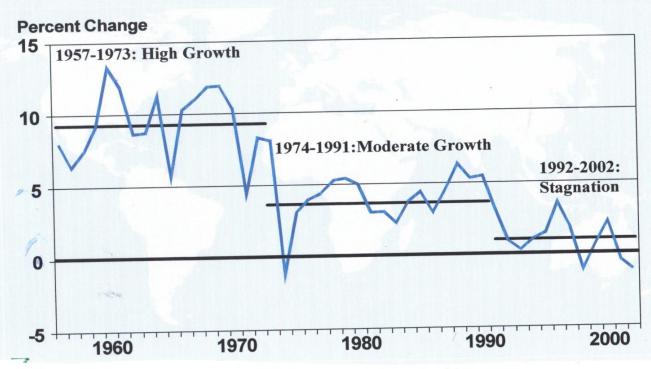


- Industrial policies encouraging japanese firms to be competitive abroad
- The role of MITI
- The role of keiretsu and their formal and informal networking
- Participative model of industrial relations (lifetime employement)
- Efficient banking system
- long-term strategies

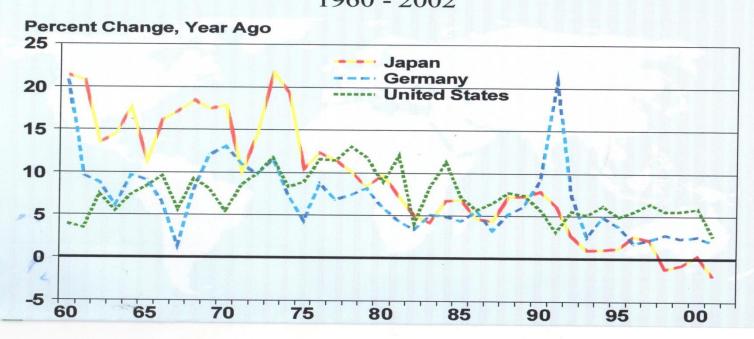
### Some basic data for the early 1990's

- While together the U.S. and Japan are responsible for between 30% and 40% of world output, the overall output of the Japanese economy is only approximately 42% that of the U.S. Japanese per capita income is 83% that of the U.S.
- Greater U.S. output of goods and services per labor hour, or higher productivity is a major reason our economy is stronger than that of Japan. The American worker continues in the 1990s to be the most productive in the world, as has been true throughout this century.

### Are Japan's Best Days Past? GDP Growth



### **Gross Domestic Product Comparison** 1960 - 2002



### **Too Much Optimism**

 By the latter half of the 1980s, the strong growth and rising incomes had created a wave of optimism about the future of the Japanese economy.

 Fueled by persistently strong growth, optimism, and easy credit, asset prices in Japan soared. By the late 1980s, Japanese investors anticipated that real estate and stock prices would continue to rise (stock market tripled between end 1985 and late 1989)



- 1,4 Billion \$ in 1989-90 lost 660
- million \$ in 1995

THE AGE, Thursday 2 November 1989

### Mitsubishi buys half of Rockefeller Centre

New York, Wednesday

Fifty one per cent of the Rockefeller Centre, the prince of architectural gems in Manhattan, has been sold to a Japanese corporation for \$US846 million (\$A1.09 billion), stunning many New Yorkers.

Almost daily they are reminded of their city's declining role as John D. Rockefellers' 85 descendants, all of them beneficiaries of the oil magnate's 1934 trust, led to their selling their interests.

Mayor Edward Koch called a news conference today to calm the city: "The Japanese are coming, put up the gates, that's ridiculous," said Mr Koch, who leaves office at the end of the year. tion to its problems is developed.

Friday, March 18, 1988 READING EAGLE

### Japanese firm to buy Firestone in cash deal

CHICAGO (AP) — Japan's Bridgestone Corp., spurred by a rival bid, will buy Firestone Tire & Rubber Co. in an all-cash deal worth nearly \$2.6 billion, the companies announced.

on

of

Bridgestone said it would pay \$80 a share for Firestone's 32 million outstanding shares, which closed at \$62.50 Thursday on the New York Stock Exchange. "We never considered backing away from our agreement with Firestone to become its partner in operating its worldwide tire businesses," Bridgestone President Akira Yeiri said. "The merger agreement merely represents an expansion and extension of our original agreement."

Yeiri said his company would keep the headquarters of Fire-

turing But tions Repub and he conver tors an omy is He during Great low p bank f De Banco the fai FDIC

rels THE AGE, Friday 29 September 1989 pre-

## Sony buys Columbia Pictures for \$4.4b

By PAUL RICHTER, New York, Thursday

Columbia Pictures Entertainment agreed yesterday to sell out to the Sony Corporation for \$US3.4 billion (\$A4.4 billion) cash in the biggest acquisition in the United States by a Japanese company.

Sony immediately pledged to put the 65-year-old movie and TV studio in the hands of Sony's US subsidiary and to "keep it as independent as possible as a full-fledged member of the US film industry".



### **Easy Credit**

- Expansive monetary policy: The Bank of Japan reduced its discount rate from 5 percent in January 1986 to 2.5 percent in February 1987. together with a revaluation of the yen (1985 Plaza agreements) This reduced the cost of buying and holding both real estate and business assets.
- Moreover, Japanese banks and other lenders also expected the rising prices to continue. Therefore, they were willing to extend loans to borrowers, including many who had very little equity in the purchased asset.



### The liquidity trap (P. Krugman)

- In the late 1980s, real estate and stock prices in Japan soared. situation where consumers and firms saved too much overall, thereby causing the economy to slow. The asset bubble was massive in Japan by 1990, with a tripling of land and stock market prices during the prosperous 1980s.
- Japan's high personal savings rates, driven in part by the demographics of an aging population, enabled Japanese firms to rely heavily on traditional bank loans from supporting banking networks, as opposed to issuing stock or bonds via the capital markets to acquire funds.
- Japan's stock and real estate price boom was followed by a bust in the early 1990s. This price collapse led to a surge in loan defaults, troubles in the banking sector, and a sharp slowdown in the growth of the Japanese economy in the early 1990s. The sluggishness persisted, and the 1990s are now known as Japan's "lost decade."

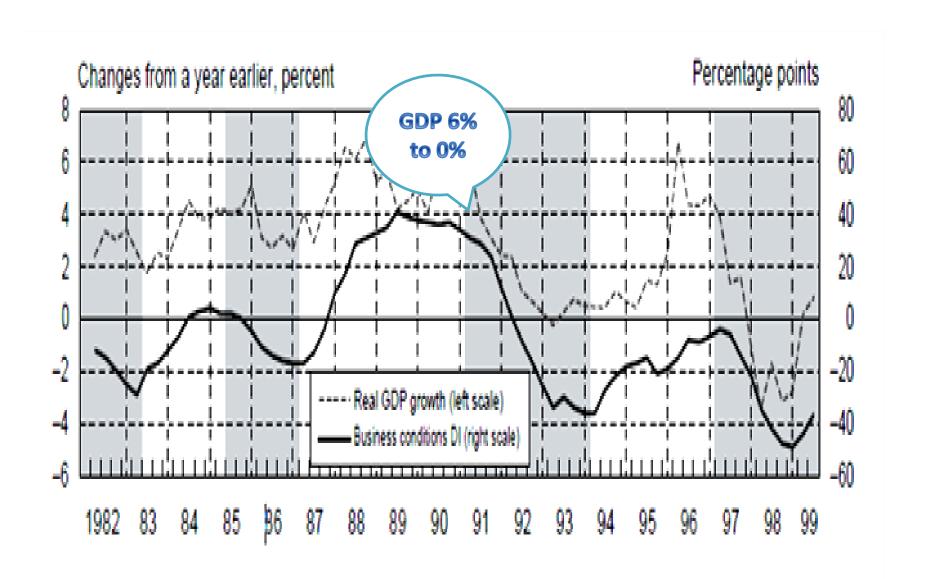
- The cozy relationship of corporations to banks and the implicit guarantee of a taxpayer bailout of bank deposits created a significant moral hazard problem, leading to an atmosphere of crony capitalism and reduced lending standards.
- "Japan's banks lent more, with less regard for quality of the borrower, than anyone else's. In so doing they helped inflate the bubble economy to grotesque proportions." (Krugman)

 Insolvent companies: Banks lent to companies and individuals that invested in real estate. When real estate values dropped, many loans went unpaid. The banks could try to collect on the collateral (land), but due to reduced real estate values, this would not pay off the loan. Banks have delayed the decision to collect on the collateral, hoping asset prices would improve. These delays were allowed by national banking regulators

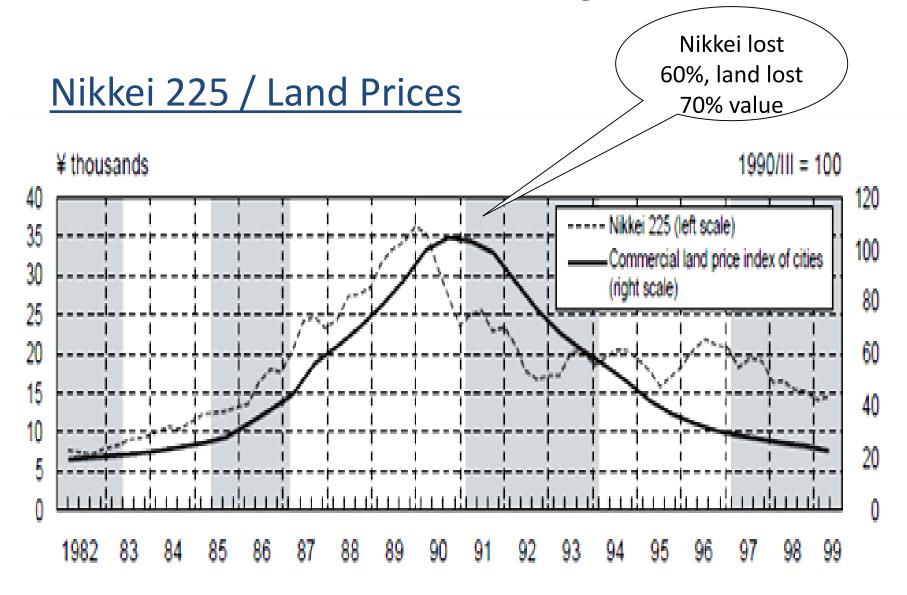
# Systemic reasons for deflation in Japan and real estate sinking prices

- The Bank of Japan began increasing interest rates in 1990 due in part to concerns over the bubble and in 1991 land and stock prices began a steep decline (half of the value in 12 months), within a few years reaching 60% below their peak
- stagnation, unemployement (2 to 6%)

### The Lost Decade or the Second Defeat



The bubble and its explosion



### The stimulus programmes

 Japan responded to the economic downturn with several "stimulus programs" that substantially increased spending on roads, bridges, and other infrastructure. Government spending rose from a little more than 30 percent of GDP in the early 1990s to nearly 40 percent of GDP in the latter part of the decade. This increased spending was financed through large budget deficits. Even though fiscal policy was highly expansionary, the Japanese economy continued to stagnate.

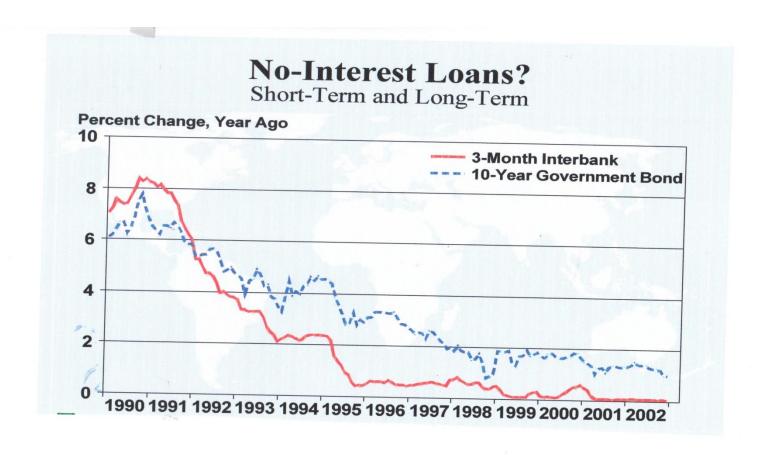
### **Fiscal Policy**

 During the 1990s, Japan adopted at least seven different stimulus packages designed and enhance economic growth. Government spending on infrastructure—roads, bridges, and airports—was increased substantially. Taxes were cut in both 1994 and 1998, but both of these tax cuts were temporary, weakening their impact on aggregate demand. These fiscal policy changes were financed with budget deficits and increased borrowing.

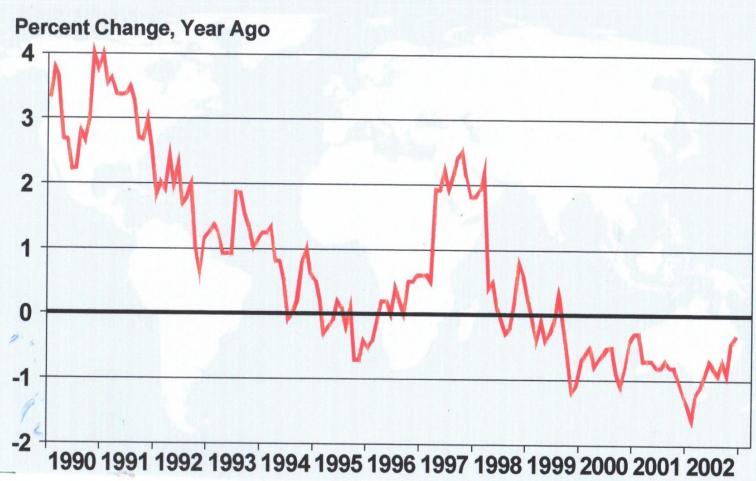
# Liberalization? No, thanks, we're Japanese

- Japanese consumer groups have strongly opposed agricultural liberalization, one policy change which could substantially improve their economic welfare. In 1987, for example, the Consumers Federation of Japan (Shodanren), a liaison organization for fourteen of the biggest consumer groups, organized a full-fledged national campaign to oppose liberalization.
- It is tempting to conclude that the consumer groups must have been misrepresenting consumers at large, yet public opinion polls throughout the 1980s and 1990s show that consumers support this position.

### Interest rates close to zero



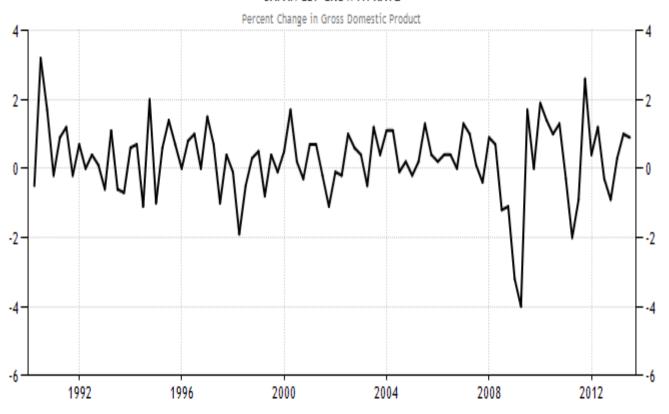
# Japan's Inflation Rate Consumer Price index



# The consequencesof the lost decade

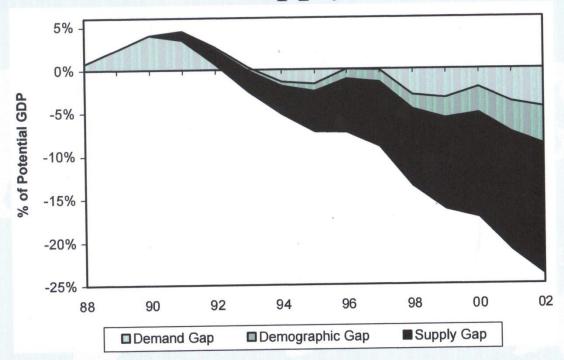
### GDP: around zero growth

#### JAPAN GDP GROWTH RATE



SOURCE: WWW.TRADINGECONOMICS.COM | THE CABINET OFFICE

### Lost GDP: 4/5 Supply, 1/5 Demand



The horizontal zero line shows where GDP would be if 1975-90 growth had continued. Grey area shows lost GDP due to demand shortfall. Black area shows lost GDP due to slowdown in potential growth—not counting slowdown in labor force growth which is shown in diagonal stripes.

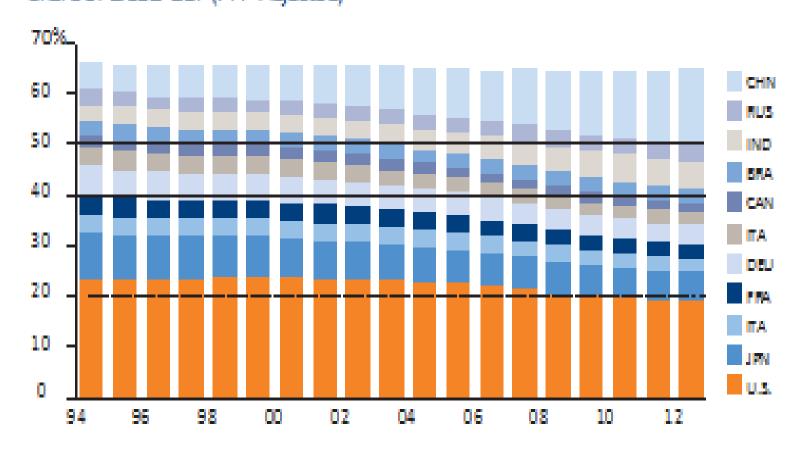
Figure 3. Japan's Growth in Real GDP per Capita is the Lowest Among G-7 Countries

G-7 per Capita Real GDP Trend Growth Rates (in PPP-adjusted constant 2005 international dollars)

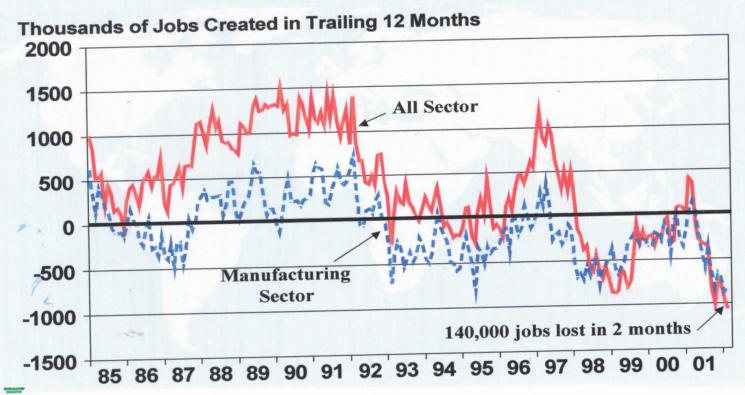
	1980-1989	1990-1999	2000-2009	1990-2011
CAN	2.1	1.8	1.1	1.8
DEU	1.6	1.2	0.7	1.2
FRA	31	2.8	1.5	2.3
GBR	3.1	2.8	1.5	2.3
ITA	2.5	1.4	0.3	0.8
JPN	3.7	0.7	0.8	0.7
U.S.	2.7	2.2	0.9	1.7

Source: World Bank, Reluters EcoWin, ING Investment Management

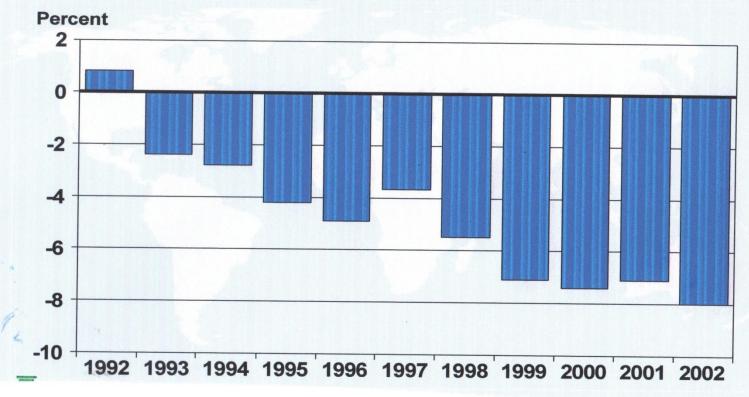
Figure 5. Japan's Share of Global GDP Has Diminished Sharply Share of Global GDP (PPP-Adjusted)



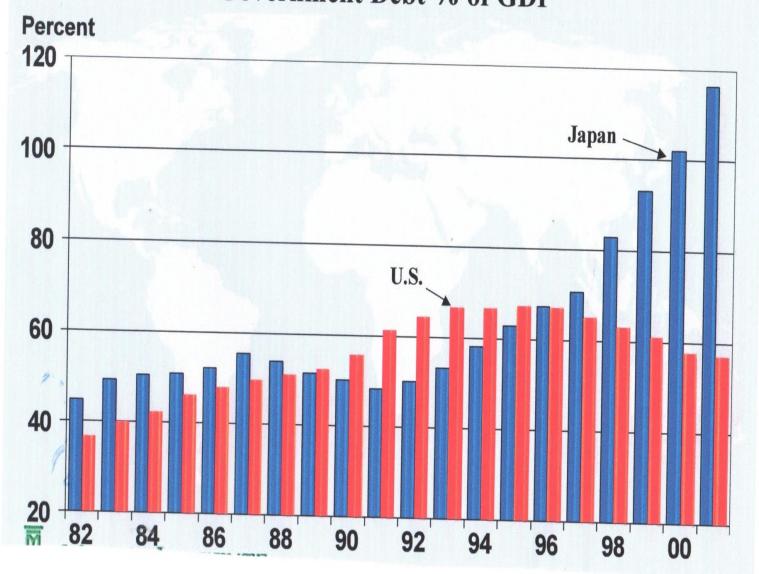
## Japan: Unemployment 1,040,000 Jobs Lost Last Year



Mounting Budget Deficit
Government Surplus/Deficit as Percent of GDP

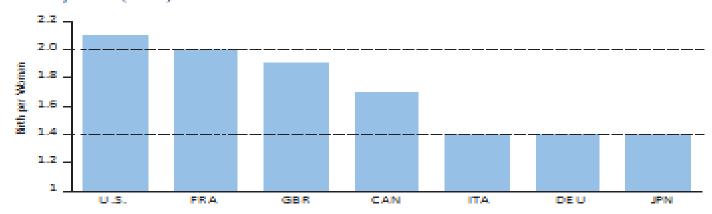


### Japan's Financial Socialism Government Debt % of GDP



### **Demography matters**

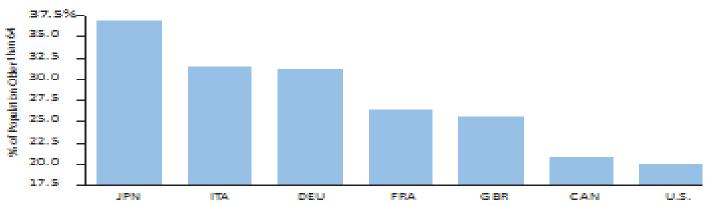
Figure 11. ... As its Fertility Rate is Well Below Replacement Rate Fertility Rate (2010)



Source: Reuters EcoWin

Figure 12. Japan's Population is Aging Rapidly

Dependency Ratio (2011)

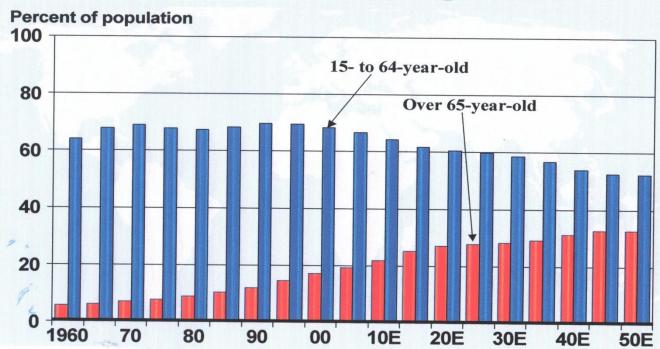


### A demographic trap?

 The share of the population age 65 and over in Japan nearly doubled during 1990–2010.

 Reduction of the productivity and higher taxes on current workers for the finance of retirement benefits and health care for the elderly.

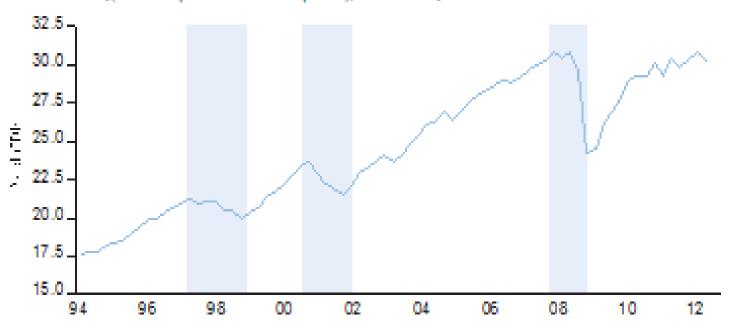
### Japan: Growing Older Population, Declining Working Population



### Japan & globalization

Figure 17. The Japanese Economy Has Become More Open Through Trade Unkages

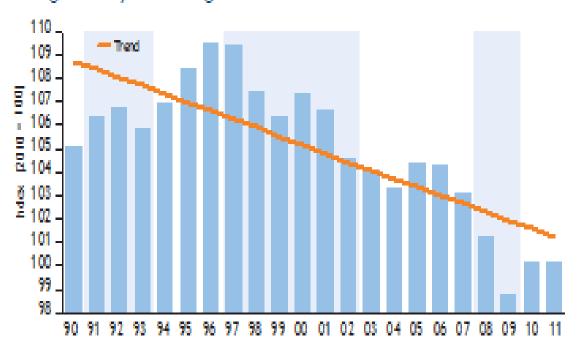
Real Trade [(Real Imports + Real Exports)/Real GDP]



### Some other effects of globalization

Figure 18. The Waning Trend in Japanese Real Wages

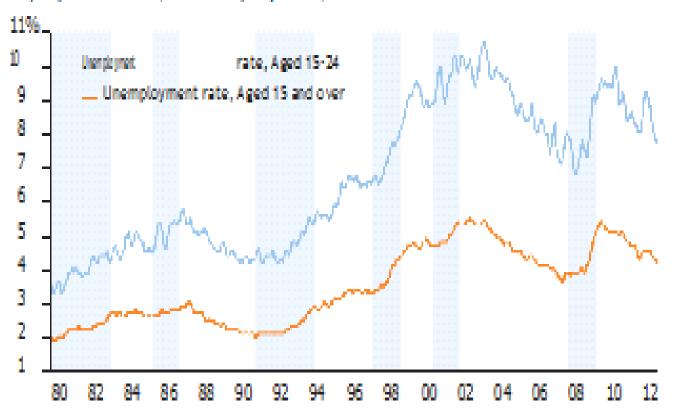
### Average Monthly Real Earnings



### A new unemployement

Figure 15. ...While the Unemployment Rate — Particularly Among Youth — Has Drifted Higher Since 1990

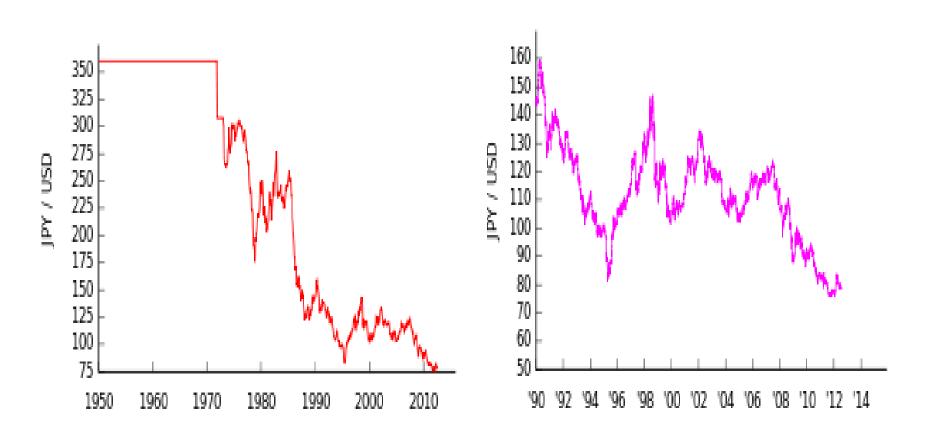
Employment Rates (Seasonally Adjusted)



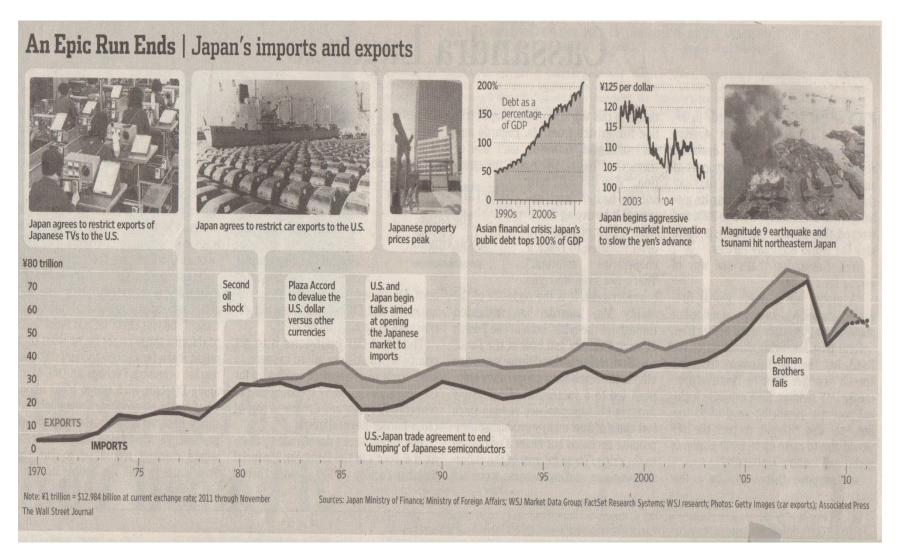
### Japan's Exports



#### **USD-YEN EXCHANGE RATE**

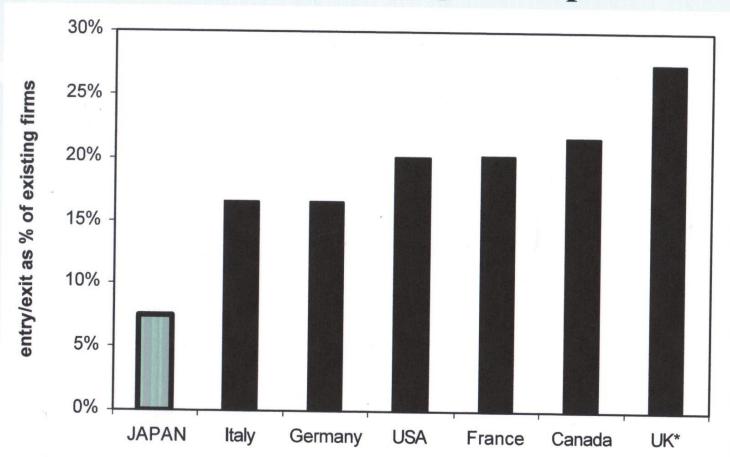


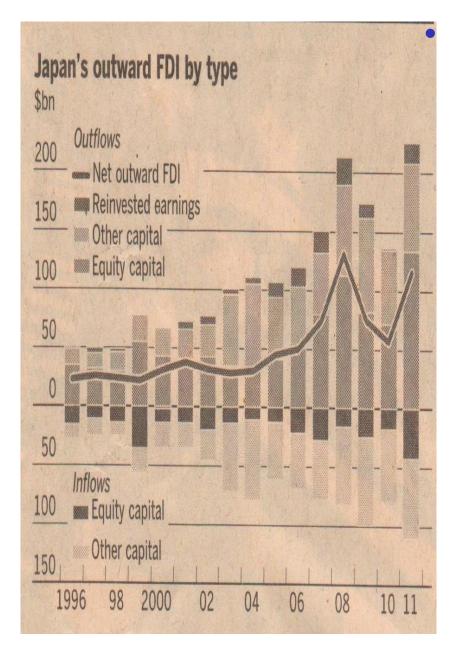
# The end of the story?



# •The big Japanese firms. Stable or unstable?

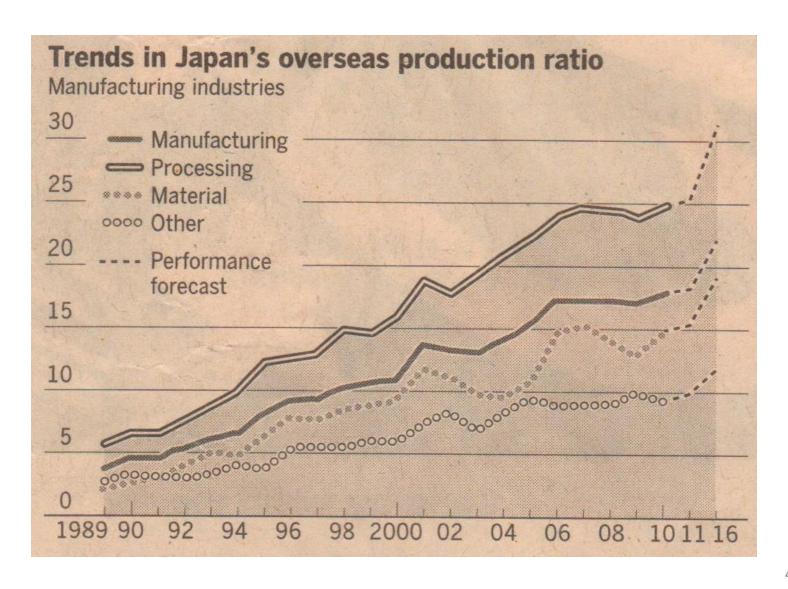
### Firm Turnover Lags in Japan



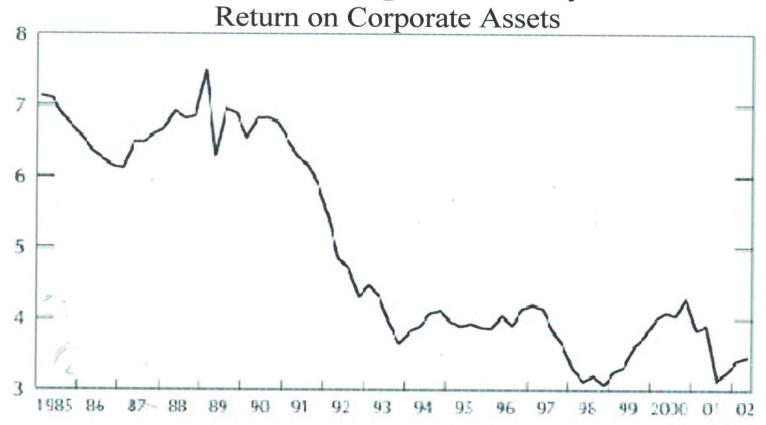


Japanese FDI grew from around \$201 billion in 1990 to approximately \$963 billion in 2011, a nearly four-fold increase. Meanwhile, the worldwide increase of global outward FDI stock has grown nine-fold, from nearly \$2.1 trillion to almost \$21.2 trillion over the same period.

#### And also producing more overseas



**Japanese Corporate Survey** 



Sources: Ministry of Finance; and IMF staff calculations.

# **Changing Corporate Japan**

 Downsizing also for global leaders (Matsushita, Toshiba, Hitachi) and more foreign investments

- Higher propensity to looking for foreign capital
- (early 2000's foreign institutional investors controlled 1/5 of the largest Japanese listed companies; strong pressure over managers to improve disclosure)
- Changes in corporate governance: cross-shareholdings down from 20 to 11 %
- the share of stable shareholders (those holding shares for the sake of long-term business relationships) fell by half over the past 10 years to about 25% of the total
- Confirmation of State institutions such as Ministry of International Trade and Industry, later Ministry of Economy, Trade and Industry
- Only a few hostile takeovers after 2005 (out of 3.500 listed companies)

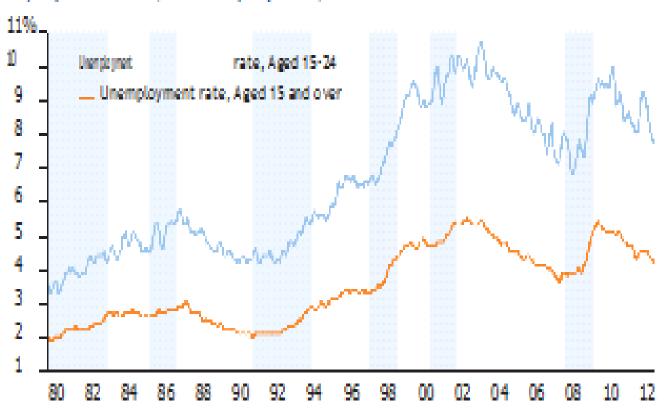
#### The end of "neuko", lifetime employment?

- Are Japanese firms in the interest of shareholders or in the interest of protecting their human resources?
- While lifetime employment is often touted as one of the main pillars of the Japanese employment system, in practice, it applies only to a small proportion of the labor force.
- Large firms in Japan have been trying to accomplish their restructuring and downsizing targets by relying heavily on transfers of their employees to their subsidiaries and related firms and hiring cuts, thus avoiding layoffs.
- Last, the burden of downsizing appears to fall disproportionately on young workers and middle-age workers with shorter tenure.


 The end of the "old" industrial relations: more flexibility and mobility among young generations: bifurcation between good jobs and bad jobs, or more specifically, young persons entering bad jobs, and older persons remaining in good jobs. This has resulted in the erosion of employment stability among young workers and its resilience among older workers

Figure 15. ...While the Unemployment Rate — Particularly Among Youth — Has Drifted Higher Since 1990

#### Employment Rates (Seasonally Adjusted)

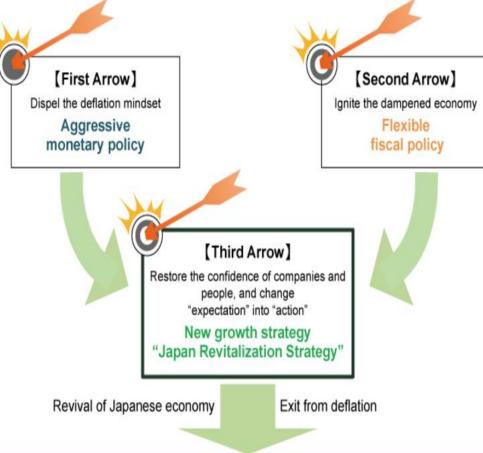


## Shinto Abe is coming



MAY 18TH - 24TH 2013

Worldwide cover



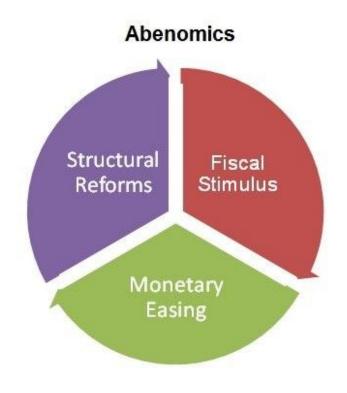
The administration aims to achieve

an average 3% nominal GDP growth and 2% real GDP growth over the next ten years.

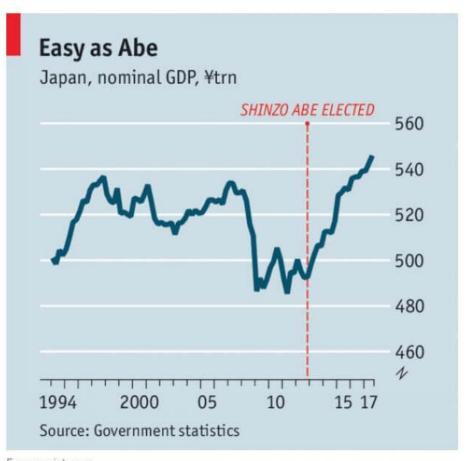
This is expected to increase the per capita nominal gross national income (GNI)

by no less than 1.5 million yen in ten years.

# Abenomics: finally out of the stagnation?



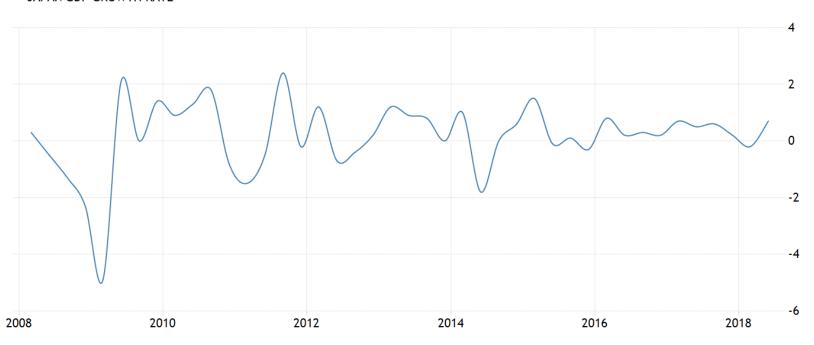
Market Realist<sup>ℚ</sup>



Economist.com

# No real change...

#### JAPAN GDP GROWTH RATE



SOURCE: TRADINGECONOMICS.COM | CABINET OFFICE, JAPAN